

# Portfolio Managers' Views

**19 September 2022** FUND MANAGEMENT DEPARTMENT

# MALAYSIA & REGIONAL

# The Week in Review (12-15 Sep 2022) & Our Managers' Views

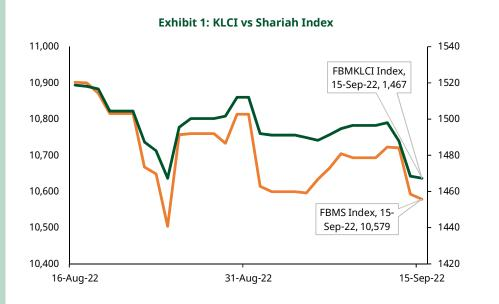
- **Oil:** The G7 Countries reaffirmed that it plans on imposing an oil price cap on Russian oil exports from December onwards. This is to prevent excessive profits to Russia while ensuring adequate supply of oil in global markets. However, we view that Russia will circumvent the price caps by rerouting its exports from the West to China and India. We believe this measure will not be effective in resolving high energy prices and we remain invested in this theme.
- **Petrochemicals:** We are invested in a company that benefits from higher petrochemical and fertiliser prices. Prices of Ethylene, Polyethylene, Urea and Ammonia are on an uptrend since mid-August. The timing coincides with Gazprom's decision to reduce gas flows into Europe. Subsequently, flows were shutdown indefinitely on 2nd Sept 2022. This has sparked fears of lower supply from Europe as gas is a key raw material in the production of petrochemicals and this will push prices higher.
- **Malaysia's Outlook:** On Wednesday we attended an InvestMalaysia event organised by Bursa Malaysia and JP Morgan. The overarching theme was the growing trend of regionalisation and national security as geopolitical tensions intensify. This presents an opportunity for Malaysia as it accounts for 7% of the global Electric & Electronics (E&E) industry. Given Malaysia's neutrality in the conflict and their track record in the E&E space, the long term outlook is positive for the local tech sector.
- **Palm Oil:** Malaysia's August crude palm oil (CPO) inventory rose 18.9% MoM to 2.09mil ton. This is higher than estimates due to higher imports. Despite this, we remain firm on our CPO target price of RM4,000 RM4,500/ton for 2H'22 as soybean production is impacted by hot weather and Malaysia's CPO production is affected by labour shortage. We believe the huge soybean oil pricing premium will draw demand back to palm oil which will further support CPO price going forward.
- Hawkish Fed: We believe the market's key driver for the week was the revised expectations of the market for more aggressive interest rate hikes in the US. US Consumer Price Index (CPI) rose 8.3% YoY (vs. expectations of 8.1%), while US Core CPI rose by 6.3% despite the Fed's aggressive rate hikes. Higher rates has increased the attractiveness of safer fixed income securities compared to equities. While global markets market sold-off on this, the strong US Dollar is beneficial to exporters (see item 6).
- **Stronger USD:** We are invested in export-oriented companies that are benefiting from the weak USDMYR exchange rate. Due to higher US interest rates, the US Dollar (USD) has risen substantially. YTD the USD Index which measures the value of the dollar against a basket of currencies, rose by 14.5%, and hence the USD's YTD rise of 8% against MYR to trade at a historical-time of 4.5352. We expect the Fed to continue hiking rates until inflation is contained, and see USDMYR rising further.

# MALAYSIA & REGIONAL (cont') The Week in Review (12-15 Sep 2022) & Our Managers' Views

**Valuation**: The Malaysian market fell WoW, tracking a broder market sell off caused by the high US CPI numbers and expectations that the US Fed will hike rates more aggressively. We noted that KLCI's prospective earnings remain resilient, hence the KLCI remains cheap at a 2022 price-earnings ratio ("PER") of 14.2x (-1.0 standard deviation, below its 5Y average of 16.1x). Its price-to-book ratio of 1.40x (below the 5Y average of 1.55x), dividend yield of 4.2% (above its 5Y average of 3.6%).

### MALAYSIA MARKET REVIEW

### Markets weighed down by higher than expected US CPI data



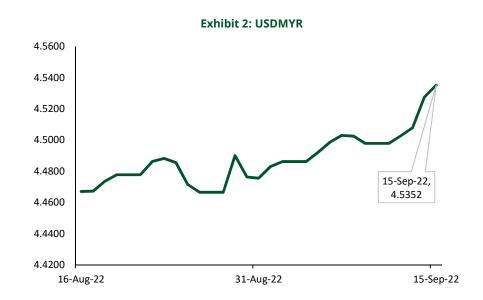


Exhibit 3: Sector Performances Week-to-Date (%)

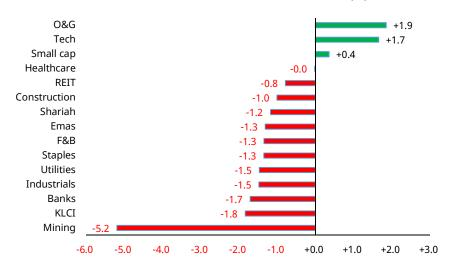
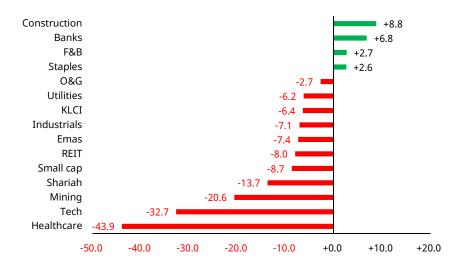


Exhibit 4: Sector Performances Year-to-Date (%)



# MALAYSIA VALUATIONS

# Remains attractive historically and versus the region

Exhibit 5: MY's Premium/Discount (%) to ASEAN & Asia (on Current PER, %)

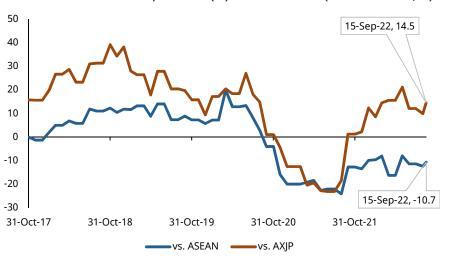


Exhibit 6: KLCI's 2022 Price-Earnings Ratio (PER, x)



Exhibit 7: KLCI's Price-to-Book Ratio (PBR, x)



Exhibit 8: KLCI's Dividend Yield (DY, %)



Source: Bloomberg, based on consensus estimates

#### REGIONAL MARKETS REVIEW

#### Markets weighed down by higher than expected US CPI data

**Exhibit 1: Country Performances Week-to-Date (%)** 



Exhibit 2: Country Performances Year-to-Date (%)



Exhibit 3: Sector Performances Week-to-Date (%)

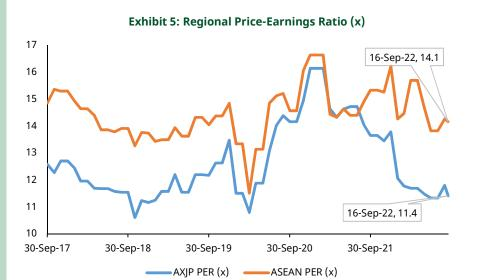


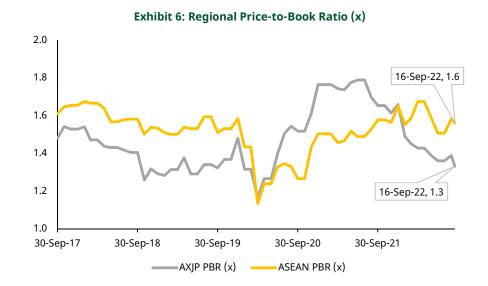
Exhibit 4: Sector Performance Year-to-Date (%)

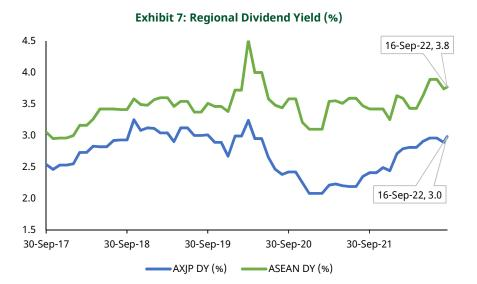


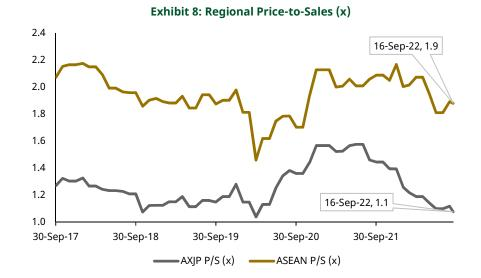
# **REGIONAL VALUATIONS**

### Markets weighed down by higher than expected US CPI data









# FOREIGN FUND FLOWS

#### Year-to-date, Malaysia is the third-highest recipient of net flows into ASEAN

**Exhibit 9: Selected ASEAN Equity Markets (Net USD mil)** 

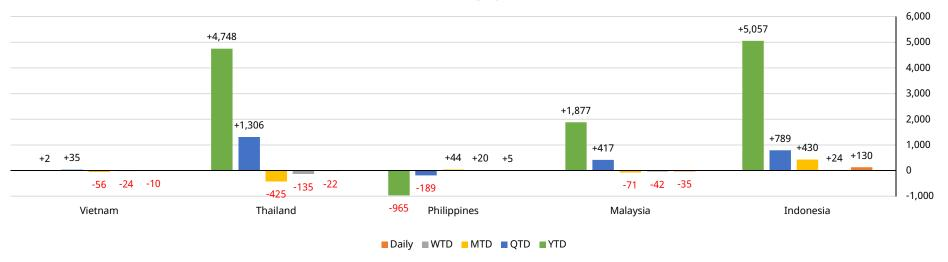
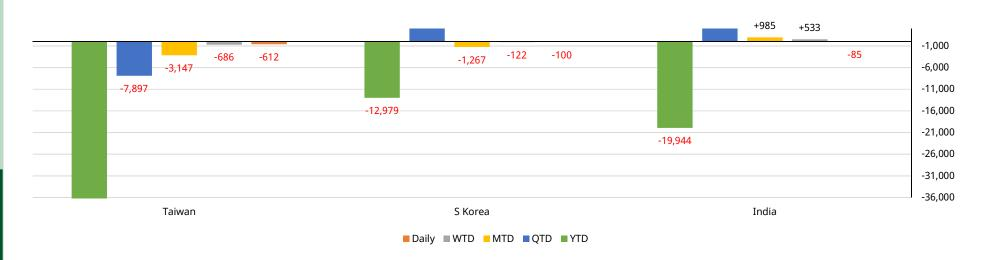


Exhibit 10: Selected North and West Asian Markets (Net USD mil)



#### กร

### DISCLAIMER

This document is prepared for general circulation and for information purposes only and under no circumstances should it be considered or intended as an offer to sell or a solicitation of an offer to buy the securities referred to herein. Investors should note that values of such securities, if any, may fluctuate and that each security's price or value may rise or fall. Opinions or recommendations contained herein are in form of technical ratings and fundamental ratings. Fundamental ratings include various financial data from the income statement, balance sheet, and cash flow statement items such as sales, profit, all important ratios, cash flows, working capital, cash conversion cycle and etc. over the past quarters and years. Technical ratings may differ from fundamental ratings as technical valuations apply different methodologies and are purely based on price and volume-related information extracted from the relevant jurisdiction's stock exchange in the equity analysis. Accordingly, investors' returns may be less than the original sum invested. Past performance is not indicative of future performance. This document is not intended to provide personal investment advice and does not take into account the specific investment objectives, the financial situation and the particular needs of persons who may receive or read this document. Investors should therefore seek financial, legal and other advice regarding the appropriateness of investing in any securities or the investment strategies discussed or recommended in this document. The information contained herein has been obtained from sources believed to be reliable but such sources have not been independently verified by Astute Fund Management Berhad ("AFMB") (formerly known as Apex Investment Services Berhad) and consequently no representation is made as to the accuracy or completeness of this document by AFMB and it should not be relied upon as such. Accordingly, AFMB and its officers, directors, associates, connected parties and/or employees (collectively, "Representatives") shall not be liable for any direct, indirect or consequential losses or damages that may arise from the use or reliance of this document. Any information, opinions or recommendations contained herein are subject to change at any time, without prior notice. This document may contain forward-looking statements which are often but not always identified by the use of words such as " anticipate", "believe", "estimate", intend", "plan", " expect", "forecast", "predict" and "project" and statements that an event or result "may", "will", "can", "should", "could " or "might" occur or be achieved and other similar expressions. Such forward-looking statements are based on assumptions made and information currently available to us and are subject to certain risks and uncertainties that could cause the actual results to differ materially from those expressed in any forward-looking statements. Readers are cautioned not to place undue relevance on these forward looking statements. AFMB expressly disclaims any obligation to update or revise any such forward-looking statements to reflect new information, events or circumstances after the date of this publication or to reflect the occurrence of unanticipated events. AFMB and its officers, directors and employees, including persons involved in the preparation or issuance of this document, may, to the extent permitted by law, from time to time participate or invest in financing transactions with the issuer(s) of the securities mentioned in this document, perform services for or solicit business from such issuers, and/or have a position or holding, or other material interest or effect transactions, in such securities or options thereon, or other investments related thereto. In addition, it may make markets in the securities mentioned in the material presented in this document. One or more directors, officers and/or employees of AFMB may be a director of the issuers of the securities mentioned in this document to the extent permitted by law. This document is prepared for the use of AFMB clients, consultants or Representatives and may not be reproduced, altered in any way, transmitted to, copied or distributed to any other party in whole or in part in any form or manner without the prior express written consent of AFMB. AFMB and its Representatives accepts no liability whatsoever for the actions of third parties in this respect. This document is not directed to or intended for distribution to or use by any person or entity who is a citizen or resident of or located in any locality, state, country or other jurisdiction where such distribution, publication, availability or use would be contrary to law or regulation. This document is for distribution only under such circumstances as may be permitted by applicable law. The securities described herein may not be eligible for sale in all jurisdictions or to certain categories of investors. Without prejudice to the foregoing, the reader is to note that additional disclaimers, warnings or qualifications may apply based on geographical location of the person or entity receiving this document.

This document has not been reviewed by the Securities Commission Malaysia ("SC"), Federation of Investment Managers Malaysia ("FIMM") and Employees Provident Fund ("EPF"). The SC, FIMM and EPF are not liable for this document and are not in any way associated with this document. The SC, FIMM and EPF are not responsible for the contents herein and do not make any representation on the accuracy or completeness of this document, either in whole or in part.

Data, charts and news sources are derived from Bloomberg. Portfolio Managers' Views are from Astute Fund Management Berhad.